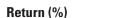
The bulls outweigh the bears

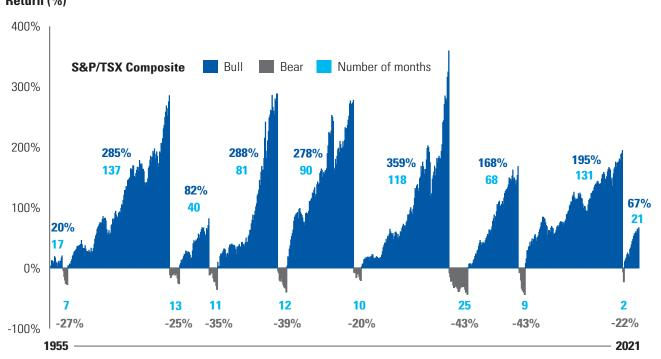
No one enjoys a bear market – usually defined as a market decline of 20% from recent highs.

But looking back through the history of both the Canadian and U.S. stock markets, it's clear that on average, bull markets – usually defined as a sustained period of rising markets – last longer and more than make up for losses incurred during bear markets.

This is one more reason to focus on the long term and stay invested – even when the markets are going through a rough patch.

Bull and bear markets in Canada since 1955





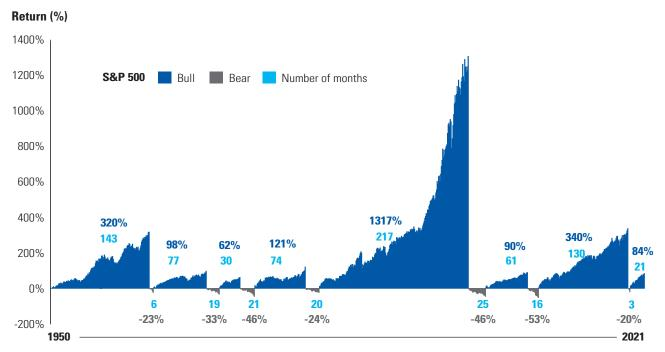
% = Cumulative return

Average bull market duration:	78 months	Average bull market return:	193%
Average bear market duration:	11 months	Average bear market return:	-32%

Source: Bloomberg, as at December 31, 2021.



Bull and bear markets in the U.S. since 1950



% = Cumulative return

Average bull market duration:	94 months	Average bull market return:	304%
Average bear market duration:	16 months	Average bear market return:	-35%

Source: Bloomberg, as at December 31, 2021.

Cumulative return – The total amount an investment has gained or lost over a specified period of time.

Nothing in this document should be considered as investment advice. Always consult with your investment advisor prior to making an investment decision. Commissions, trailing commissions, management fees, brokerage fees and expenses all may be associated with mutual fund investments, including investments in exchange-traded series of mutual funds. Please read the prospectus before investing. Mutual funds are not guaranteed, their values change frequently and past performance may not be repeated. The iA Clarington Funds are managed by IA Clarington Investments Inc. iA Clarington and the iA Clarington logo, and iA Wealth and the iA Wealth logo, are trademarks of Industrial Alliance Insurance and Financial Services Inc. and are used under license.

iaclarington.com

